

А

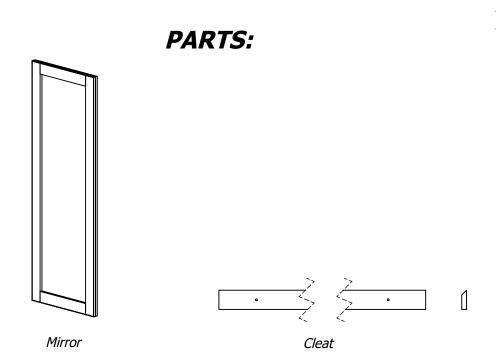
В

2



## \*RECOMMENDATIONS:

- Read instructions before assembling
- Keep area clean
- Do not drag the parts
- Do not forget to wear PPE



\*Tools:





## \*PERSONAL PROTECTION EQUIPMENT (PPE)

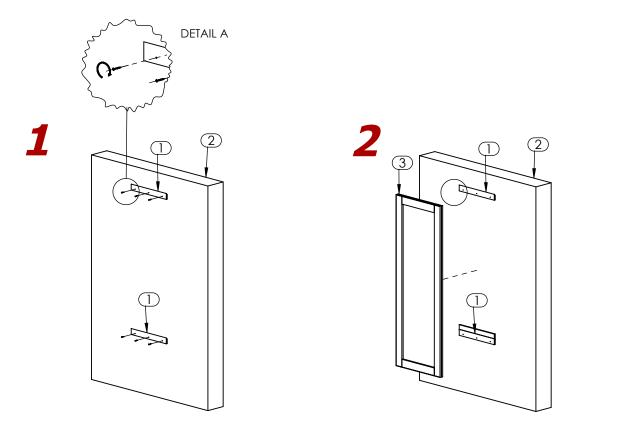
- Hand Protection
- Eye Protection
- Waist Support Belt

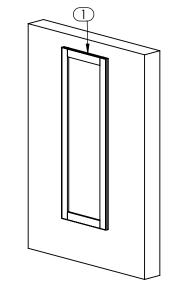


Screw



Note: Assembly can be done with 2 people.





3

Level Cleats () on Wall (2) to attach them. Screws go into studs (Detail A).

Lift Mirror (3) higher than Cleat (1) and slowly slide it down until it holds on Wall (2).

**INSTALLATION INSTRUCTIONS** 

-AHB 2200XX MR2365 - 2200Ultra - Full Length Mirror-

Mirror (3) completly assembled.

