



*PERSONAL PROTECTION

EQUIPMENT (PPE)

- Hand Protection

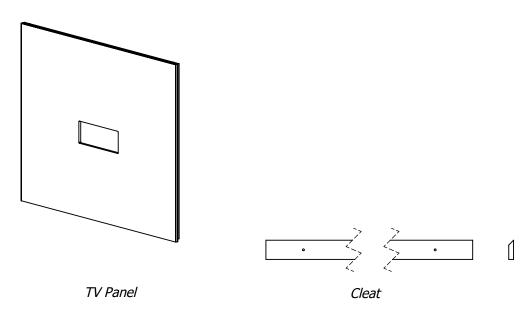
- Waist Support Belt

- Eye Protection

*RECOMMENDATIONS:

- Read instructions before assembling
- Keep area clean
- Do not drag the parts
- Do not forget to wear PPE

PARTS:



*Tools:









Water level

Measuring Tape Pencil

Drill

*Hardware:

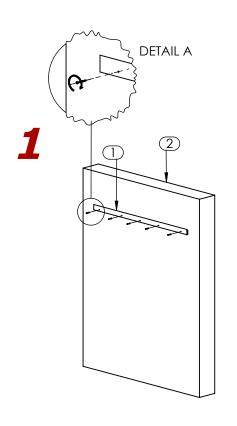




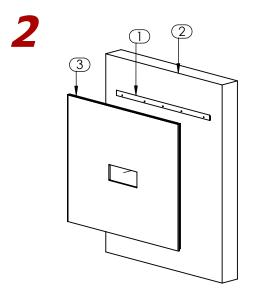
STEP #1

INSTALLATION INSTRUCTIONS - 8100Red Roof - TV Panel 57"W-

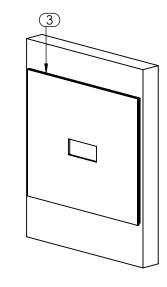
Note: Assembly can be done with 2 people.



Level Cleat (1) on Wall (2) to attach them. Screws go into studs (Detail A).



Lift TV Panel (3) higher than Cleat (1) and slowly slide it down until it holds on Wall (2).



TV Panel (3) completly assembled.

