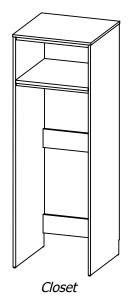




Lift parts with at least 2 people

***RECOMMENDATIONS:**

- Read instructions before assembling
- Keep area clean
- Do not drag the parts
- Do not forget to wear PPE



PARTS:



Combo

Drill

*Tools:





*PERSONAL PROTECTION EQUIPMENT (PPE)

- Hand Protection
- Eye Protection
- Waist Support Belt



Shelf

*Hardware:



Screw

Shims

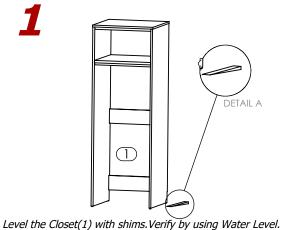


Note: Assembly can be done with 2 people.

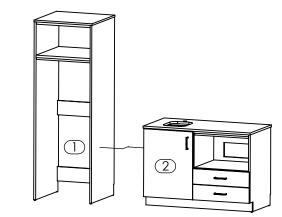


- AHK 8170XXYY KC74SL KIT - 8170M6 - 74" Kitchen Cabinet L-KIT -

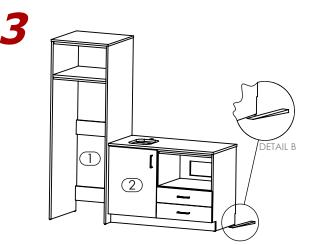
2



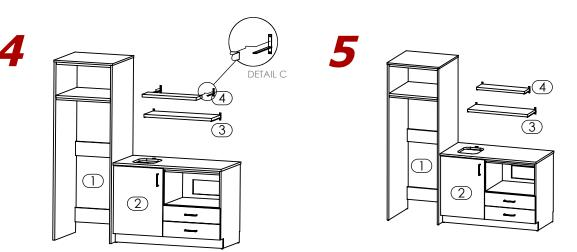
(Reference Detail A).



Align the combo(2) with closet(1) flush from the Back.



Level the Combo(2) with shims.Verify by using Water Level.(Reference Detail B).



Attach the Shelfs (3)(4) to the Wall at the necessary height. Verify by using Water Level and Measuring Tape.

Kitchen Cabinet L-KIT completely assembled.

